

Contents lists available at ScienceDirect

Sensors and Actuators B: Chemical



journal homepage: www.elsevier.com/locate/snb

Mixed-potential-type zirconia-based NO_2 sensor with high-performance three-phase boundary

Xishuang Liang, Shiqi Yang, Jianguo Li, Han Zhang, Quan Diao, Wan Zhao, Geyu Lu*

State Key Laboratory on Integrated Optoelectronics, College of Electronic Science and Engineering, Jilin University, 2699 Qianjin Street, Changchun 130012, China

ARTICLE INFO

Article history: Received 2 November 2010 Received in revised form 22 February 2011 Accepted 24 February 2011 Available online 5 March 2011

Keywords: Mixed-potential-type YSZ Three-phase boundary NO₂ Sensor

ABSTRACT

This paper focuses on the gas sensing properties of the mixed-potential-type NO₂ sensor based on yttria stabilized zirconia (YSZ) and NiO electrode. The sensing performance of the sensor was improved by modifying the three-phase boundary (TPB). Hydrofluoric acid with different concentrations (10%, 20% and 40%) was used to corrode YSZ substrate to obtain large superficial area of TPB. The scanning electron microscope and atomic force microscopic images showed that the 40% HF could form the largest superficial area at the same corroding time (3 h). The sensitivity of the sensor using the YSZ plate corroded with 40% hydrofluoric acid to 20–500 ppm NO₂ was 76 mV/decade at 850 °C, which was the largest among the examined HF concentrations. It was also seen that the sensor showed a good selectivity and speedy response kinetics to NO₂. On the basis of the measurements of anodic and cathodic polarization curves, as well as the complex impedance of the device, the sensing mechanism was confirmed to involve a mixed potential at the oxide sensing electrode.

© 2011 Elsevier B.V. All rights reserved.

1. Introduction

Some of the most dangerous air pollutants, nitrogen monoxide (NO) and nitrogen dioxide (NO_2) (collectively referred as NO_x), have been of great concern in the past years due to their adverse health effects and abundance in the vicinity of roads, particularly in the high-density urban areas. Many toxicological and epidemiological studies established adverse health effects by NO_x [1,2]. NO_x can be produced in the process of the high temperature combustion of fossil fuels, so automotive vehicles as well as fuel hungry industries are the major sources of NO_x emission [3–6]. Therefore, it is very important to control the emission of such gases and develop procedures for continuously monitoring these gases in the emission process and ambient atmosphere. In order to meet such needs, high performance NO_x gas sensors are urgently demanded. So far, a special attention has been paid to the group of devices based on the mixed potential gas-sensing mechanism owing to their attractive performances [7–24]. In order to improve the sensing properties of mixed-potential-type NO₂ sensor, many researchers have been focused on the development of new oxide electrode materials and the optimization of the microstructure of these oxides. Miura et al. reported that ZnCr₂O₄, ZnFe₂O₄, NiO and Cr₂O₃ + NiO could give good sensing properties for NO_x at elevated temperature [8–14]. Szabo and Dutta also examined that Cr₂O₃ was an excellent sensing electrode [15]. Bartolomeo et al. testified that WO₃, LaFeO₃ and La_{0.8}Sr_{0.2}FeO₃ showed good sensing performance [16]. Xiong and Kale developed CuO+CuCr₂O₄ sensing electrode [17]. On the other hand, some researchers have been trying to optimize the microstructure of the oxide electrodes for increasing the sensitivity to NO_x. For example, Miura et al. investigated the dependence of the sensitivity on the thickness of NiO sensing electrode and found that the sensor exhibited the highest NO₂ sensitivity as well as fast response and recovery speeds at the operating temperatures below 800 °C when the thickness was about 120 nm [18,19]. Martin et al. used porous Cr₂O₃ as the sensing electrode affected the sensing performance of the sensing performance p

As stated above, at the initial stage of the investigation of the mixed potential sensors, most of the attentions were focused on searching for the new electrode materials. However, the effect of the microstructure of the three-phase boundary on the sensing performance was almost ignored. In some early researches, the flat YSZ plate or the YSZ tube with smooth surface were just covered with an electrode material layer, as shown in Fig. 1a. In this case, the effective area of three-phase boundary was decreased, which led to the decrease of the rates of electrochemical reactions. Miura et al. had investigated the relationship between the roughness of YSZ surface and the sensing property tentatively [22]. However, only simply contrastive research was carried out for commercially available YSZ plates with different surface roughness in their works, and the design and control of the surface roughness were not included.

^{*} Corresponding author. Tel.: +86 431 85167808; fax: +86 431 85167808. *E-mail address:* lugy@jlu.edu.cn (G. Lu).

^{0925-4005/\$ -} see front matter © 2011 Elsevier B.V. All rights reserved. doi:10.1016/j.snb.2011.02.051



Fig. 1. Three-phase boundary of sensor: (a) plane and (b) three-dimensional.

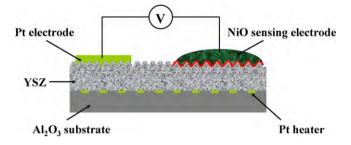


Fig. 2. Schematic view of the planar sensor.

In the present work, it was proposed to control the roughness of the surface of YSZ plate with the hydrofluoric acid corrosion. The correlation between the surface roughness of YSZ plate and the corrosion conditions (corrosion time and HF concentration) are investigated. The mixed potential type NO₂ sensors with high sensing performance was obtained by combining the rough YSZ plate with NiO sensing electrode, as shown in Fig. 1b. The sensing mechanism referred to the three-phase boundary was suggested.

2. Experimental

2.1. Fabrication of sensor device

The planar NO_x sensors were fabricated using YSZ plates (8 wt.% Y_2O_3 -doped, 2 × 2 mm, 0.2 mm thickness, Tosoh Corp., Japan). YSZ plates were corroded by hydrofluoric acid (Beijing Chemical Works) with different concentrations (10%, 20% and 40%) for 3 h at room temperature [25]. A point-shaped and a narrow stripe-shaped Pt electrode were formed on the two ends of the as-corroded YSZ plate by applying the commercial Pt paste (Sino-platinum Metals CO., Ltd.). The nickel oxide powder was prepared by precipitation method and the obtained precursors were sintered at 1100 °C for 3 h [26]. The as-prepared NiO powder was mixed with pure water, and the resulted paste was coated on the point-shaped Pt electrode, followed by sintering at 1200 °C for 3 h. Then, a Pt heater formed on Al₂O₃ substrate was attached to the sensor device by chemical glue as shown in Fig. 2.

The crystal structure of the nickel oxide powder was confirmed by X-ray diffraction (Rigaku wide-angle X-ray diffraction D/max rA, using Cu K α radiation at wavelength λ = 0.1541 nm) analysis. The surface topography of the YSZ plates corroded with HF was observed by means of field-emission scanning electron microscopy (FE-SEM; JEOL, JSM-7500, Japan) and <u>Atomic Force Microscope</u> (AFM; Being Nano-Instrument, Ltd., CSPM5500, China).

2.2. Evaluation of sensing properties

Gas sensing properties of the sensor were measured by a conventional static mounting method. The Pt heater offers the working temperature for the sensor. The sample gases containing different NO_2 concentration were obtained by diluting 10,000 ppm NO_2 with

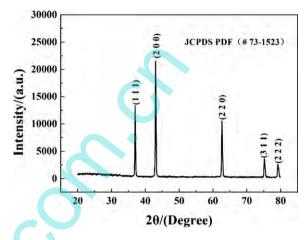


Fig. 3. XRD pattern of NiO powders sintered at 1100 °C for 3 h in air.

the base gas composed of O_2 (21 vol.%) and N_2 (79 vol.%). When the sensor was exposed to air or the sample gas, the potential difference was measured with a digital electrometer (Digital Multimeter; Rigol Technologies, Inc., DM3054, China) as the sensing signal, and the results were recorded with a computer connected to the electrometer [27–29].

The current–voltage (polarization) curves in the potential range of -50 to 110 mV were measured by means of potentiodynamic method at a constant scan-rate of 6 mV/min using a two-electrode configuration in the base gas ($21 \text{ vol.}\% \text{ O}_2 + \text{N}_2$ balance) and the sample gas ($100 \text{ and } 200 \text{ ppm NO}_2 + 21 \text{ vol.}\% \text{ O}_2 + \text{N}_2$ and balance) (Instrument corporation of Shanghai, China, CHI600C). The current axis of the anodic polarization curve was subtracted from that of the cathodic polarization curve in which the current axis is shown in absolute scale.

The complex impedance of the sensor in air or sample gas was measured by means of an impedance analyzer (Solartron, 1260 and Solartron, 1287) in the frequency range of 0.1 Hz–1 MHz. The amplitude of the ac potential signal was fixed at 250 mV in all measurements.

3. Results and discussion

3.1. Characterization of sensor materials

Fig. 3 exhibits the XRD pattern of NiO powders sintered at $1100 \,^{\circ}$ C for 3 h in air. It can be seen that NiO retains its crystallographic phase (face-centered cubic) corresponding to JCPDS PDF (# 44-1159). Due to the sintering effect at elevated temperature, all the peaks assigned to NiO were very narrow. The mean grain size of NiO calculated by Debye–Scherrer equation was about 70 nm.

Fig. 4 shows the representative SEM images of the surface for the YSZ plates corroded with different concentrations of HF. It can be observed that the roughness of the surface for the corroded YSZ




Fig. 4. (a-d) SEM images of the surface of YSZ treated with different concentration HF: (a) uncorroded, (b) 10% HF, (c) 20% HF and (d) 40% HF.

plate increases with the increase of HF concentration. The number of holes and ravines on the surface stands for the roughness, the much bumpier the surface is, the larger the contact area between YSZ plate and the sensing electrode. In order to prove that the roughness will increase with increase of the HF concentrations, AFM analysis was used to investigate the surface roughness of the plates as shown in Fig. 5. The surface root mean squares, which represent the roughness of the YSZ plate surface, are changed proportionally to the HF concentrations. The results prove the above conclusion.

3.2. Sensing performances of the NO₂ sensors

All sensors using the corroded YSZ plates and NiO electrodes were sintered at 1200 °C. The response and recovery transients to different concentrations of NO₂ for the sensors using the YSZ plates corroded with different HF concentrations are shown in Fig. 6. It can be seen that the change of potential difference (potential difference (NO₂)-potential difference (air)) to the same concentration NO₂ increases at 850 °C with the increase of the HF concentration. The value of the change of potential difference among the sensors using different corroded YSZ plates becomes larger with the increase of the NO₂ concentration. When the concentration of NO₂ is low (less than 20 ppm), the active sites on the three-phase boundary of each sensor are enough to supply the reaction field for full reaction with the sample gas, so the sensitivities of the sensors are almost independent of the HF concentrations. However, the number of the active sites on the three-phase boundary seemed to be affected by the roughness of the YSZ substrates, namely decided by the HF concentrations. Therefore, in high NO₂ concentration range (more than 50 ppm), the sensitivities to NO₂ strongly depend on the HF concentrations. It can also be seen that the response time for each sensor is about 3-5 s, but the recovery rate become slower with the increase of the surface roughness of the YSZ substrate. This can be attributed to the large contact area and good porosity which obstruct the desorption and diffusion process of the reaction products.

Fig. 7 shows the correlations between the potential difference and the logarithm of the NO₂ concentrations for the sensors.

The potential difference of the sensors is almost linear with the logarithm of the NO₂ concentration at 850 °C. The slope of the sensor using uncorroded YSZ plates is about 37 mV/decade, and the ones corroded by 10%, 20% and 40% HF are about 46, 50 and 76 mV/decade, respectively. It is obvious that the slope became larger with the increase of the HF concentration, and the sensor using the YSZ plate corroded with 40% HF shows the biggest slope. The slopes of the sensors using the corroded YSZ plates are rather larger, compared with the results reported by the other research groups. For example, the slope of planar NO₂ sensor using stabilized zirconia and NiO reported by Miura was about 22 mV/decade, which is smaller than our results [10]. This also indirectly indicates that the improvement of the effective area of three-phase boundary plays an important role in increasing the sensitivity (slope) of the sensor, although the oxide electrode is same. The inset in Fig. 7 exhibits the measured results in 1–9 ppm and 20–1000 ppm. The slopes in lower and higher ranges are very different. It can be found the chemical catalytic activity and thickness of oxide layer affected the sensing performance. It can be easily understood that part of the NO₂ will be consumed in the oxide layer before arriving at TPB and the change ratio of NO₂ conc. at TPB is larger in the lower NO₂ concentration compared with higher conc. This is why the slope in high NO₂ concentration is larger than low NO₂ conc. The present sensor device (treated with 40% HF) was further subjected to additional test for the response transients to 100 ppm NO₂ which was repeated six times at 850 °C. As shown in Fig. 8, the response transients as well as the potential difference response to 100 ppm NO₂ are almost reproducible in the successive runs.

The sensor using the YSZ plate corroded by 40% HF also exhibits well selectivity to NO₂ against the interference gases, such as NH₃, H₂, H₂S, Cl₂, C₄H₁₀ and CH₄ at 850 °C (Fig. 9). The cross-sensitivities of the sensor to these interference gases are rather small or almost none and indicate excellent NO₂ selectivity. According to the mixed-potential sensing mechanism, the response directions to reducing and oxidation gases are positive and negative, respectively, if the reference electrode is opened to air only. We have noticed that the response directions of H₂ and CH₄ are positive, although these two gases are the typical reducing ones. Such results can be attributed to the planar structure of our sensor. For the pla-

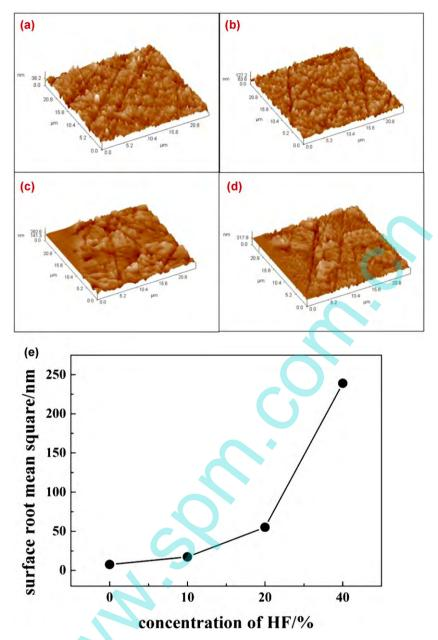


Fig. 5. (a–d) AFM images of the surface of YSZ treated with different concentration HF: (a) uncorroded, (b) 10% HF, (c) 20% HF, (d) 40% HF and (e) surface root mean square of different surface root mean square.

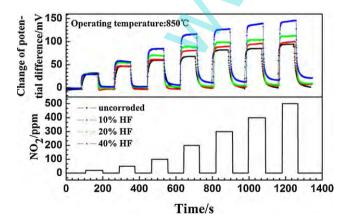


Fig. 6. The kinetic response of the sensor using YSZ treated with different concentration HF to $20-500 \text{ ppm NO}_2$.

nar type sensor, since both sensing electrode and reference one are exposed to the same atmosphere, the sensing signal is determined by the difference of the potentials at the sensing and reference electrodes. Generally, either sensing electrode potential or reference electrode potential is mixed potential under the detecting gases, the directions and values of the two mixed potentials are dependent on the sensing properties of these two electrode materials. If the reference electrode is more active than the sensing electrode to H_2 or CH_4 , the response should be positive. In fact, Miura et al. have reported that the responses to CO and hydrocarbons are positive at 900 °C [10].

3.3. Sensing mechanism of the nitrogen dioxide sensor

As described above, the sensor gave a good linear relationship between potential difference and the logarithm of the concentration of NO_2 as switching on dilute NO_2 in Fig. 7. For the

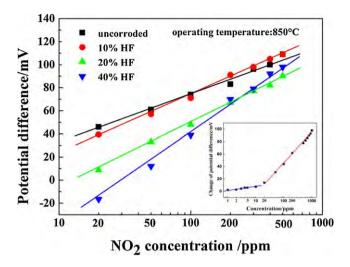


Fig. 7. Dependence of potential difference on the NO₂ concentration for the device using YSZ treated with different concentration HF.

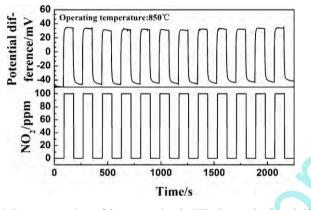


Fig. 8. Response transients of the sensor using the YSZ substrate that corroded by 40% hydrofluoric acid upon switching on- and off-NO₂ repeatedly at 850 °C.

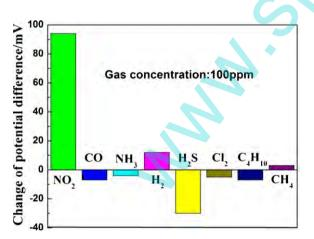


Fig. 9. Sensitivities of the sensor using the YSZ substrate that corroded by 40% hydrofluoric acid to various gases at 850 $^\circ\text{C}.$

stabilized ziconia-based potentiometric sensors, two main sensing mechanisms have been proposed. At first, some groups suggested a mixed potential sensing mechanism involving the double electrochemical reactions at the sensing electrode [30–34]. This mechanism has been testified by the measurable polarization curves. On the other hand, Van Assche and Wachsman have proposed a "Differential Electrode Equilibria" sensing mechanism based on the formation of charge-building compounds for

a special sensing material (e.g. $LaCu_2O_4$) [35]. In this work, we attempted to explain for the sensing behavior of the potentiometric NO_x sensor using the corroded YSZ plate and NiO. This device can be described by the following electrochemical cells,

In sample gas : $O_2 + NO_2$, NiO/YSZ/Pt, NO₂ + O₂

Under the coexistence of NO_2 and O_2 , a local cell is formed at the sensing electrode by the following electrochemical reactions:

Cathodic:
$$NO_2 + 2e^- \rightarrow NO + O_2^-$$
 (1)

Anodic:
$$20^{2-} \to 0_2 + 4e^-$$
 (2)

When the rates of the above two electrochemical reactions are equal, the sensing electrode potential is so-called mixed potential, the difference of the sensing and reference electrode potentials is measured as the sensing signal.

The magnitude of the mixed potential is strongly dependent on the kind, microstructure and layer thickness of the sensing materials. Three main factors play the key roles in determining the magnitude of the mixed-potential [30]. Firstly, high electrochemical catalytic activity of the sensing electrode material to NO₂ or NO is necessary for increasing the sensitivity. Secondly, inactivity to oxygen can reduce the rate of the reaction (2) and indirectly increase the magnitude of the mixed potential. In addition, high chemical catalytic activity of the sensing material to the reaction NO₂ \rightarrow NO+1/2O₂ is negative for the mixed-potential, because the NO₂ will be consumed in the diffusion process of NO₂ through the sensing electrode layer.

All the above-mentioned factors are entangled with each other in a complicated manner, finally determined the sensitivity to NO_x. In this work, we paid special attentions for the microstructure of the triple-phase-boundary and tried to enhance the double of electrochemical reactions (1) and (2) by enlarging the contact area of YSZ and the sensing electrode. Larger contact area can supply more electrochemically active sites for the reactions (1) and (2), finally result in the increase of the sensitivity to NO₂ at elevated temperature. In our previous works, we obtained the correlation between the mixed potential and the concentrations of NO_x and oxygen according to the mixed-potential sensing model. In the case of detecting NO_2 , when the NO₂ concentration is fixed, the mixed-potential is linear with the logarithm of the O₂ concentration in a minus slope. For the present sensor, in order to verify this conclusion, the effect of the coexisting oxygen concentration was investigated. Fig. 10(a) shows the response transient to 100 ppm NO₂ in atmospheres containing 2%, 5%, 10%, 20% O_2 at 850 °C. As expected, the response transients reduced with the increasing concentration of O₂, the same results are plotted in Fig. 10(b). It is observed that the potential difference is almost linear to the logarithm of the O₂ concentration and the slope is negative. Such a result examined the sensing mechanism involved in the mixed-potential.

In order to further testify the mixed-potential-model, the polarization curves of the sensors using the untreated YSZ plate and the treated one with 40% HF were measured in air and NO₂ + air. The anodic polarization curve was obtained in air, and the cathodic polarization curve was obtained by subtracting in air from in NO₂ + air. The modified polarization curves of the sensors using the untreated YSZ plate and treated one are shown in Fig. 11(a) and (b). The mixed-potential can be estimated from the intersection of the anodic and cathodic polarization curves. In Table 1, we compared the estimated values and the measurable potential difference for the two sensors. It is clear that the estimated values are very close to the potential difference values experimentally observed. These

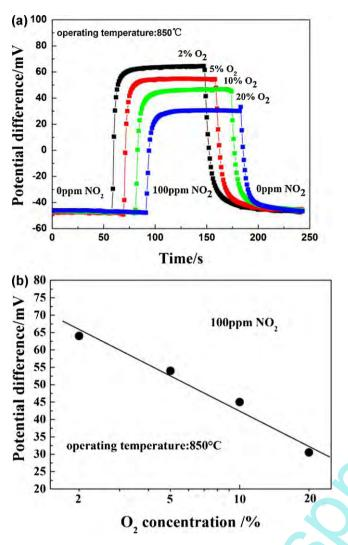


Fig. 10. (a) The kinetic response of the sensor using the YSZ substrate that corroded by 40% hydrofluoric acid to O_2 and (b) dependence of potential difference on the O_2 concentration.

results supply a new evidence for the mixed-potential potential model.

Fig. 12 shows the complex impedances of the sensor at 850 °C both in air and the sample gases containing various concentrations of NO₂. The complex impedance values (|Z|) at low frequency



Comparison between mixed potentials estimated and potential difference values observed for the sensors using the untreated YSZ plate and the treated one with 40% HF at 850 °C.

Sensor	NO ₂ conc. (ppm)	Mixed potential (estimated)(mV)	Potential difference value (observed) (mV)
Untreated	100	75	74
	200	85	83
Treated	100	41	39
	200	68	70

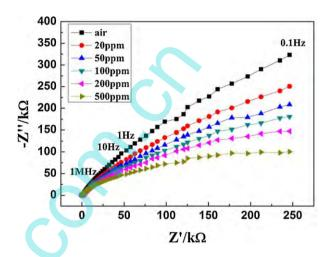


Fig. 12. Complex impedance plots in the base air and the sample gas with each of various concentrations of NO₂ for the sensor.

(around 0.1 Hz) decrease with an increase of NO₂ concentrations. In contrast, the |Z| values at high frequency (around 1 MHz) are almost invariant with different concentrations of NO₂. The varying frequencies of the voltage between the electrodes are so high that the rate of the electrochemical reactions cannot keep up with them, while at the low frequency, the time for the electrochemical reactions is long enough. So it can be proved that the most of the electrochemical reactions occurred in the interface. In the present case, the appearance of NO₂ sensitivity seems to be also attributable to the change in the resistance of electrochemical reaction at the interface between YSZ and NiO electrode [36,37]. Thus, it can be concluded that most of the electrochemical reactions occur at the three-phase boundary.

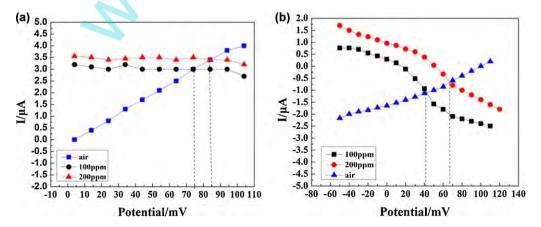


Fig. 11. Polarization curves recorded in air, in 100 and 200 ppm NO₂ at 850 °C for the sensor: (a) using the YSZ substrate untreated and (b) using the YSZ substrate that corroded by 40% hydrofluoric acid.

4. Conclusions

The conjecture that the sensing characteristics of mixedpotential-type NO₂ sensor based on an yttria-stabilized zirconia (YSZ) plate can be improved by increasing superficial area of three-phase boundary is tested and verified in this work. Surface topography of YSZ substrate was improved by the corrosion with different concentrations of hydrofluoric acid (10%, 20%, and 40%) for 3 h. Through investigating the sensing properties of the NO₂ sensors at 850 °C, it is found that the sensitivity to 20–500 ppm NO₂ is as high as 76 mV/decade for the sensor using the YSZ substrate corroded with 40% HF. Moreover, the sensor exhibits well selectivity and rapid response–recovery characteristics to NO₂. The dependence of the O₂ concentration, polarization curves and complex impedances of the device indicate that the NO₂ sensing behavior can be well explained by the mixed potential model.

Acknowledgments

The financial support of National Science Fund for Distinguished Young Scholar of China (No. 60625301) and Project Supported by Basic Research Fund of Jilin University (No. 200903080) is gratefully acknowledged.

References

- M. Kampa, E. Castanas, Human health effects of air pollution, Environ. Pollut. 151 (2008) 362–367.
- [2] W. Yang, S.T. Omaye, Air pollutants, oxidative stress and human health, Mutation Res. 674 (2009) 45–54.
- [3] L.L. Sloss, A.K. Hjalmarsson, H.N. Soud, L.M. Campbell, D.K. Stone, G.S. Shareef, T. Emmel, M. Maibodi, C.D. Livengood, J. Markussen, Nitrogen Oxides Control Technology Fact Book, Noyes Data Corporation, Park Ridge, NJ, USA, 1992, pp. 8–14.
- [4] A. Cabot, A. Marsal, J. Arbiol, J.R. Morante, Bi₂O₃ as a selective sensing material for NO detection, Sens. Actuators B: Chem. 99 (2004) 74–99.
- [5] D. Schönauera, K. Wiesner, M. Fleischer, R. Moos, Selective mixed potential ammonia exhaust gas sensor, Sens. Actuators B: Chem. 140 (2009) 585–590.
- [6] R. Moos, B. Reetmeyer, A. Hürland, C. Plog, Sensor for directly determining the exhaust gas recirculation rate – EGR sensor, Sens. Actuators B: Chem. 119 (2006) 57–63.
- [7] N. Miura, H. Kurosawa, M. Hasei, G.Y. Lu, N. Yamazoe, Stabilized zirconia-based sensor using oxide electrode for detection of NO_x in high-temperature combustion-exhausts, Solid State lonics 86–88 (1996) 1069.
- [8] S. Zhuiykov, T. Ono, N. Yamazoe, N. Miura, High-temperature NO_x sensors using zirconia and zinc-family oxide sensing electrode, Solid State Ionics 152 (2002) 801–807.
- [9] N. Miura, S. Zhuiykov, T. Ono, M. Hasei, N. Yamazoe, Mixed potential type sensor using stabilized zirconia and $ZnFe_2O_4$ sensing electrode for NO_x detection at high temperature, Sens. Actuators B: Chem. 81 (2002) 222–229.
- [10] P. Elumalai, N. Miura, Performances of planar NO₂ sensor using stabilized zirconia and NiO sensing electrode at high temperature, Solid State Ionics 31–34 (2005) 2517–2522.
- [11] N. Miura, J. Wang, M. Nakatou, P. Elumalai, S. Zhuiykov, M. Hasei, Hightemperature operating characteristics of mixed-potential-type NO₂ sensor based on stabilized-zirconia tube and NiO sensing electrode, Sens. Actuators B: Chem. 114 (2006) 903–909.
- [12] P. Elumalai, V. Plashnitsa, T. Ueda, N. Miura, Sensing characteristics of mixedpotential-type zirconia-based sensor using laminated-oxide sensing electrode, Electrochem. Commun. 10 (2008) 745–748.
- [13] T. Ono, M. Hasei, A. Kunimoto, N. Miura, Improving of sensing performance of zirconia-based total NO_x sensor by attachment of oxidation catalyst electrode, Solid State Ionics 175 (2004) 503–506.
- [14] G.Y. Lu, N. Miura, N. Yamazoe, High-temperature sensors for NO and NO₂ based on stabilized zirconia and spinel-type oxide electrodes, J. Mater. Chem. 7 (1997) 1445–1449.
- [15] N.F. Szabo, P.K. Dutta, Correlation of sensing behaviour of mixed potential sensors with chemical and electrochemical properties of electrodes, Solid State Ionics 171 (2004) 183–190.
- [16] E.D. Bartolomeo, N. Kaabbuathong, M.L. Grilli, E. Traversa, Planar electrochemical sensors based on tape-cast YSZ layers and oxide electrodes, Solid State Ionics 171 (2004) 173–181.

- [17] W.Z. Xiong, G.M. Kale, Novel high-selectivity NO₂ sensor incorporating mixedoxide electrode, Sens. Actuators B: Chem. 114 (2006) 101–108.
- [18] V. Plashnitsa, T. Ueda, P. Elumalai, N. Miura, NO₂ sensing performances of planar sensor using stabilized zirconia and thin-NiO sensing electrode, Sens. Actuators B: Chem. 130 (2008) 231–239.
- [19] X.G. Li, G.M. Kale, Influence of thickness of ITO sensing electrode film on sensing performance of planar mixed potential CO sensor, Sens. Actuators B: Chem. 120 (2006) 150–155.
- [20] L.P. Martin, I.Q. Pham, R.S. Glass, Effect of Cr₂O₃ morphology on the nitric oxide response of a stabilized zirconia sensor, Sens. Actuators B: Chem. 96 (2003) 53-60.
- [21] X.G. Li, G.M. Kale, Influence of sensing electrode and electrolyte on performance of potentiometric mixed-potential gas sensors, Sens. Actuators B: Chem. 123 (2007) 254–261.
- [22] V. Plashnitsa, P. Elumalai, Y. Fujio, N. Miura, Zirconia-based electrochemical gas sensors using nano-structured sensing materials aiming at detection of automotive exhausts, Electrochim. Acta 54 (2009) 6099–6106.
- [23] R. Moos, A brief overview on automotive exhaust gas sensors based on electroceramics, Int. J. Appl. Ceram. Technol. 2 (2005) 401–413.
- [24] R. Moos, Automotive exhaust gas sensors, in: C.A. Grimes, E.C. Dickey, M.V. Pishko (Eds.), Encyclopedia of Sensors, vol. 1, American Scientific Publishers, Valencia, CA, 2006, pp. 295–312.
- [25] T. Nagaishi, Method for forming a step on a deposition surface of a substrate for a superconducting device utilizing an oxide superconductor, US Patent, US 005560836A, 1994.
- [26] X.Y. Deng, Z. Chen, Preparation of nano-NiO by ammonia precipitation and reaction in solution and competitive balance, Mater. Lett. 58 (2004) 276–280.
- [27] X.S. Liang, Y.H. He, F.M. Liu, et al., Solid-state potentiometric H₂S sensor combining NASICON with Pr₆O₁₁-doped SnO₂ electrode, Sens. Actuators B: Chem. 125 (2007) 544–549.
- [28] X.S. Liang, T.G. Zhong, B.F. Quan, et al., Solid-state potentiometric SO₂ sensor combining NASICON with V₂O₅-doped TiO₂ electrode, Sens. Actuators B: Chem. 134 (2008) 25–30.
- [29] X.S. Liang, T.G. Zhong, H.S. Guan, F.M. Liu, G.Y. Lu, B.F. Quan, Ammonia sensor based on NASICON and Cr₂O₃ electrode, Sens. Actuators B: Chem. 136 (2009) 479–483.
- [30] S. Zhuiykov, N. Miura, Development of zirconia-based potentiometric NO_x sensors for automotive and energy industries in the early 21st century: What are the prospects for sensors? Sens. Actuators B: Chem. 121 (2007) 639–651.
- [31] P.K. Sekhara, E.L. Brosha, R. Mukundan, W.X. Li, M.A. Nelson, P. Palanisamy, F.H. Garzon, Application of commercial automotive sensor manufacturing methods for NO_x/NH₃ mixed potential sensors for on-board emissions control, Sens. Actuators B: Chem. 144 (2010) 112–119.
- [32] G.Y. Lu, N. Miura, N. Yamazoe, High-temperature hydrogen sensor based on stabilized zirconia and a metal oxide electrode, Sens. Actuators B: Chem. 35–36 (1996) 130–135.
- [33] Y. Shimizu, H. Nishi, H. Suzuki, K. Maeda, Solid-state NO_x sensor combined with NASICON and Pb–Ru-based pyrochlore-type oxide electrode, Sens. Actuators B: Chem. 65 (2000) 141–143.
- [34] N. Miura, G.Y. Lu, N. Yamazoe, H. Kurosawa, M. Hasei, Mixed potential type NO_x sensor based on stabilized zirconia and oxide electrode, J. Electrochem. Soc. 143 (1996) L33–L35.
- [35] F.M. Van Assche IV, E.D. Wachsman, Isotopically labeled oxygen studies of the NO_x exchange behavior of La₂CuO₄ to determine potentiometric sensor response mechanism, Solid State Ionics 179 (2008) 2225–2233.
- [36] N. Miura, M. Nakatou, S. Zhuiykov, Impedancemetric gas sensor based on zirconia solid electrolyte andoxide sensing electrode for detecting total NO_x at high temperature, Sens. Actuators B: Chem. 93 (2003) 221–228.
- [37] M. Nakatou, N. Miura, Detection of propene by using new-type impedancemetric zirconia-based sensor attached with oxide sensing-electrode, Sens. Actuators B: Chem. 120 (2006) 57–62.

Biographies

Xishuang Liang received the B.Eng. degree in Department of Electronic Science and Technology in 2004. He received his Doctor's degree in College of Electronic Science and Engineering at Jilin University in 2009. Now he is a lecturer of Jilin University, China. His current research is solid electrolyte gas sensor.

Shiqi Yang received the B.Eng. degree in department of electronic sciences and technology in 2009. He is currently studying for his M.E Sci. degree in College of Electronic Science and Engineering, Jilin University, China.

Jianguo Li received the B.Eng. degree in department of electronic sciences and technology in 2010. He is currently studying for his M.E. Sci. degree in College of Electronic Science and Engineering, Jilin University, China.

Han Zhang received the B.Eng. degree in department of electronic sciences and technology in 2009. He is currently studying for his M.E. Sci. degree in College of Electronic Science and Engineering, Jilin University, China.

Quan Diao received the Bachelor degree in department of Chemistry in 2008. He is currently studying for his Dr. Sci. degree in College of Electronic Science and Engineering, Jilin University, China.

Wan Zhao received the B.Eng. degree in department of electronic sciences and technology in 2010. He is currently studying for his M.E. Sci. degree in College of Electronic Science and Engineering, Jilin University, China.

Geyu Lu received the B.Sci. degree in electronic sciences in 1985 and the M.Sci. degree in 1988 from Jilin University in China and the Dr. Eng. degree in 1998 from Kyushu University in Japan. Now he is a professor of Jilin University, China. His current research interests include the development of chemical sensors and the application of the function materials.

www.son.